

4400 NW 19th Avenue, Unit K Pompano Beach, FL 33064 (305) 895-9525 www.terracastproducts.com

JUPITER D2 POLE SPECIFICATIONS

Pole Material: Aluminum Smooth Extrusion

Wall Thickness: .250

<u>E.P.A:</u> 1.0

Wind Load Factor: 140 MPH

Base Material: Template mounting plate is solid

Cast Aluminum 26" high, 12" wide.
Post fitter is ½" thick, 3 ½" deep.
Mounting seat for anchor bolts is ½"

thick.

Post Assembly: Pole is force fit into sleeve and is

reinforced by 1" weld all around.

Mounting: Supplied with four (4) "L" shaped 16" x ½"

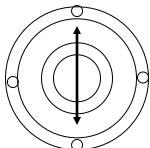
Hot Dipped Galvanized Bolts. Supplied is bolt Pattern for setting anchor bolts in

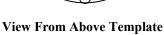
cement.

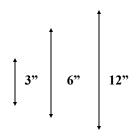
Access Plate: Access Door is cast aluminum 3 ½"x 6 ½",

½" thick.

Bolt pattern 6" cc.









Colors:

Available Heights:

Center Post:

Base:

All 52 Colors, Powder Coating Available Contact

8', 10', 12', 14'

Factory.

3" Diameter

26" Height

12" Width

