SPECS AT A GLANCE

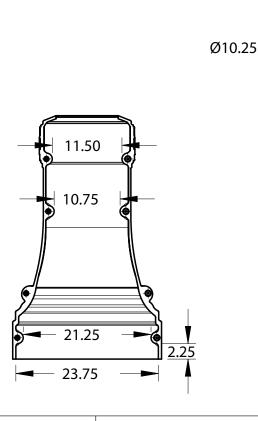
ASSEMBLED WEIGHT: 36 Lbs.

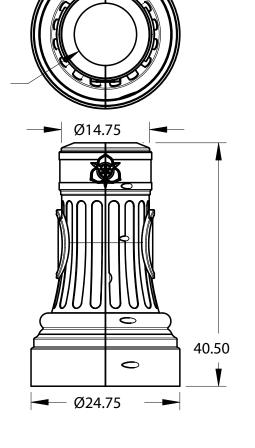
TOP ID: UP TO 10.25"

TOP OD: 14.75" BASE ID: 23.75" BASE OD: 24.75" HEIGHT: 40.5"

ltem	Quantity	Part number	Description
1	2	TC-SLC41	SLC Base
2	2		SLC Customizable Plate
3	14		Preferred FW 0.25
4	14	91900A544	TRBHSCRW 0.25-20x1.25-TX-N

В

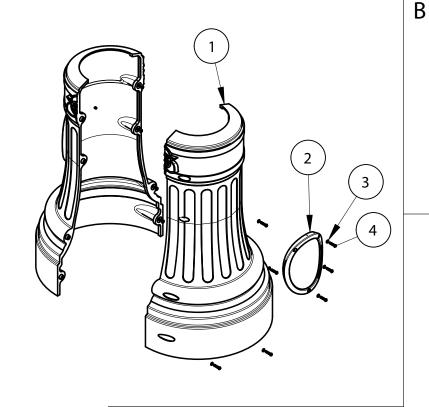




DO NOT SCALE DRAWING

BREAK ALL SHARP EDGES AND REMOVE BURRS

THIRD ANGLE PROJECTION



4400 NW 19th Avenue, Unit K. Pompano Beach, FL 33064 info@terracastproducts.com p: 305.895.9525 www.terracastproducts.com

SCALE 1:16

SLC Base with Custom Plate

THE INFORMATION CONTAINED IN THIS DRAWING IS THE SOLE PROPERTY OF TerraCast Products, LLC. ANY REPRODUCTION IN PART OR AS A WHOLE WITHOUT THE WRITTEN PERMISSION OF TerraCast Products, LLC IS PROHIBITED.

PROPRIETARY AND CONFIDENTIAL

UNLESS OTHERWISE SPECIFIED, DIMENSIONS ARE IN INCHES All measurements are rounded to the closest quarter inch and

may not be exact due to

manufacturing variances.

ANGULAR = ± ° FRACTIONAL = ± $.XXX = \pm .00-$.XXXX = ±.000-

LLDPE Resin

05/05/2025

NAME

DRAWN

CHECKED

APPROVED

Α

B

1 of 1